

Monthly Town Hall Meeting 2/14/2023

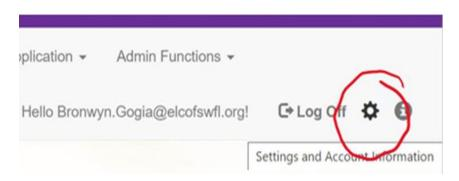
2/14/2023 Agenda

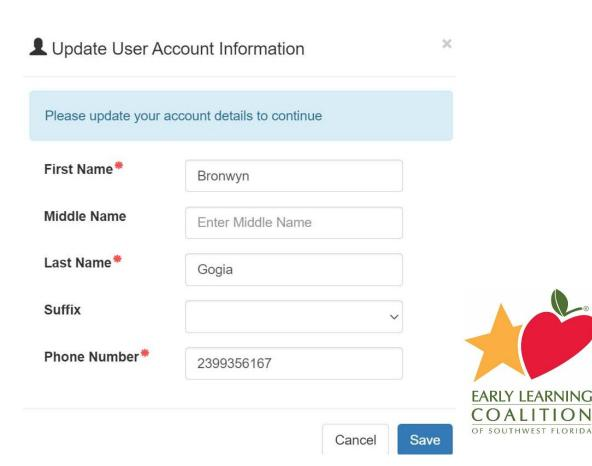
- Welcome
- VPKFAST Assessment
- ASQ and ILP's
- Trainings in February/March
- Questions



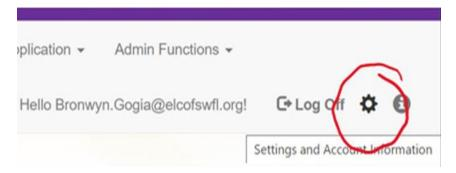
VPK Assessment

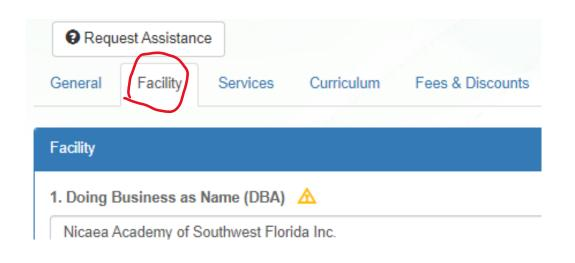
- Access to Renaissance website?
- Name Changes don't add middle initials unless you add to all
- One person per email
- Changes for Admin
- When is my PM2?

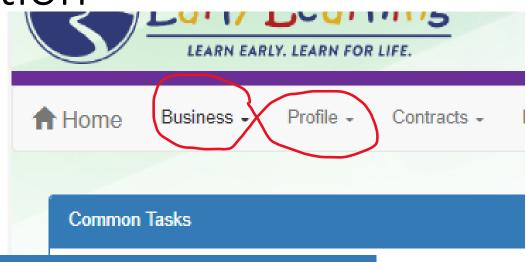


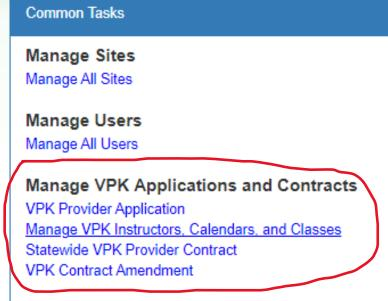


Where to go to make changes or check for information











ASQ Issues

Enrollments -

Manage VPK Enrollments >

Manage SR Enrollments >

Attendance •

Documents -

SR Enrollment Requests

View/Edit SR Enrollments ▶

Preschool Development >

Registration Fee

Please remember to check your SR Enrollment Requests weekly.

After 10 days the request times out!



Be sure to Accept or Reject the requests. Failure to do so could result in Non-Compliances. These Enrollment Requests can affect your ASQ Completion and may affect payment.

ASQ Screenings Due

Common Tasks

Manage VPK Applications and Contracts

VPK Provider Application Manage VPK Instructors, Calendars, and Classes Statewide VPK Provider Contract **VPK Contract Amendment**

Manage SR Contracts

Statewide SR Provider Contract **SR Contract Amendment**

Surveys/Grant Applications

- ARPA
 - ARPA Round 1 Application
 - ARPA Round 1 Installment 2
 - ARPA Round 1 Installment 3
- ARPA Round 2 Application
- VPK \$15/hr Wage Incentive Program

Preschool Development

Developmental Screening Queue

Check the Screening Queue at a minimum, weekly!

Green – you've got time for the child to get comfortable.



- Yellow – ready to screen!







ASQ Re-Screens



What happens when a Re-Screen is requested?

When your baby makes a sound, such as "ba," repeat the sound back: "Ba ba ba." Your baby

When baby does something new or fun, give baby a hand. Clap and say, "Yeah!" Baby will love

Read to your baby every day. Cuddle up, get close, and make this a special time together. Point to pictures in books or ask her to find something: "Where's the kitty? Where are baby's socks?"

will enjoy playing with sounds and making conversation.

the attention and may start to clap, too!

Activities are sent or can be found on Brookes ASQ online website.



Social-Emotional Activities for Babies 12 Months Old			ASQ:SE2
Keep a home routine for eating, sleep- ing, diapering, and playtime. Talk to your baby about routines and what will be next. This will help her feel secure.	Let your baby know every day how much you love him and how special he is—when he wakes up in the morning and when he goes to sleep at night.	Play on the floor with your baby every day. Crawl around with her, or just get down and play on her level. She will really enjoy having you to herself.	Play simple games with your baby, such as Pat-a-cake, Peekaboo, and Hide and Seek, or chase each other. Laugh and have fun together!
Your baby can "help" you while you are making dinner. Have a drawer or cupboard that is full of safe kitchen items, such as measuring cups and big spoons, that he can empty.	Play gentle tickle games with your baby, but make sure to stop when she lets you know she has had enough. Watch her carefully and you will know.	Dance to music with your baby. Hold his hands while he bends up and down. Clap and praise him when he "dances" by himself.	Play name games with your baby, such as "Where is Rita?"
Go on a walk to a park or a place where children play. Let your baby watch them and visit a little if he is ready.	Play with child-safe mirrors* with your baby. Make silly expressions and talk to your baby about what she is seeing in the reflection.	Twirl your baby around. He will enjoy a little rough-and-tumble play, but make sure you stop when he has had enough.	Read together with your baby. Before naptime and bedtime are great times to read together. Let your baby choose the book and snuggle up!
Let your baby have as many choices as possible about foods, clothing, toys, and events. She will enjoy making choices.	Invite a friend over who has a baby or young child. Make sure you have enough toys for both children. It is a little early for them to know about sharing.	Sit on the floor with your baby and roll a ball back and forth. Clap your hands when your ball or "catches" the ball with his hands.	When you are dressing or diapering your baby, talk about her body parts and show her your body parts. Say, "Here is Daddy's nose. Here is Destiny! nose."



Change to ELC Meetings and Trainings

- Please disregard any Zoom links you may have for trainings or meetings.
- All virtual meetings and trainings will now be hosted on TEAMS.
- The instructions to use TEAMS are as follows:
- Go to the meeting invite and select Join Microsoft Teams Meeting. That will open a web page, where you'll see two choices: Download the Windows app and Join on the web instead. If you join on the web, you can use either Microsoft Edge or Google Chrome. Your browser may ask if it's okay for Teams to use your mic and camera.
- You will be sent a unique invitation for the meetings and trainings. If it is a meeting, there will be a Constant Contact blast sent out with the invitation. For trainings, all those registered will be sent the invitation and instructions.
- For any questions, please email <u>Gayla.Thompson@elcofswfl.org</u>.

Trainings in February and March

- February 16 Behind Every Smile There are Teeth (Dental Training)
- March 1– How to Expand Activities in Pre-K Classrooms
- March 14 ASQ-3 Training in Spanish
- March 15 Introduction to ASQ-3
- March 15 Effective Interaction for Toddler Classrooms
- Sign up for all classes on the ELC website
- Make sure you use the invitation for TEAMS to attend any of these classes.

Announcements & Questions?

- Announcements
 - New grant meeting Tuesday, Feb. 21 at 1:00pm and 6:00pm. Look for Teams Invitation coming soon.
 - 2023-2024 Provider Profiles are ready!
- Provider Questions from the Chat Box





Thank you!

Town Hall Meetings are returning to monthly

Next Meeting
Tuesday, March 14 at 1:30 pm

Thank you for your continuing support of children and families!

